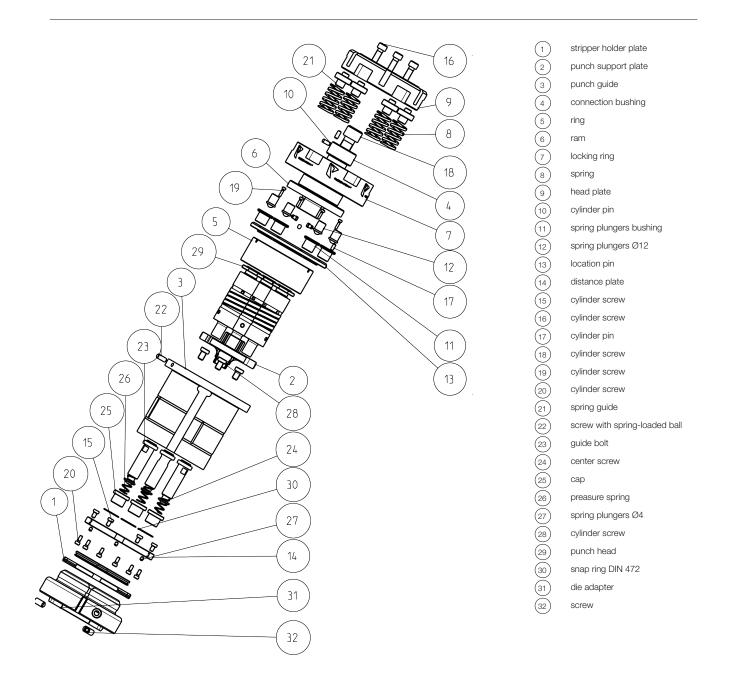
# **OPERATION MANUAL 02/2020-WW** ps:®MTP3RiB-31,75



PASS STANZTECHNIK AG

### ps:<sup>®</sup>MTP3RiB-31,75 overview drawings

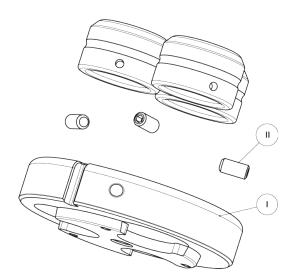


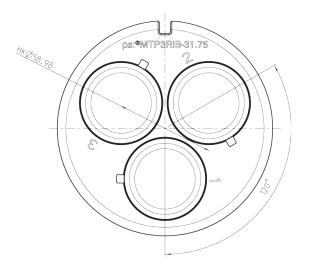
#### OPERATION MANUAL

### ps:®MTP3RiB-31,75 OVERVIEW DRAWINGS

die adapter

screw

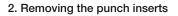




### ps: $^{\mathbb{R}}$ MTP3RiB-31,75 FOR MACHINE TYPE PRIMA POWER - SHEET THICKNESS UP TO S = 6 MM

#### 1. Disassembly of the guide assembly

Loosen centrical cylinder screw M16. Afterwards please put the head to the side.



The punch can be removed from the position which is deblocked by the port in the driving collar.

The remainder of the punches can be removed by rotating the driving collar.



#### 3. Removing the stripper

Then the strippers can be removed to the side.

4. Assembly of the stripper

The stripper must be inserted from the side.



#### OPERATION MANUAL

### ps:®MTP3RiB-31,75

FOR MACHINE TYPE PRIMA POWER - SHEET THICKNESS UP TO S = 6 MM

#### 5. Replacement of the punch

The punches can be assembled from above (x or y direction selectively). Collectively each punch can be checked towards the sufficient length of the cutting part "x".

#### 6. Reassembly of the head unit

The screw should be torqued to 120 Nm when assembled. Please use a torque wrench.

#### 7. Assembly of the turret

Before assembly of the turret, please turn the head with the marking "home position" to position  $\mathbf{V}$ .




### OPERATION MANUAL

### ps:<sup>®</sup>MTP3RiB-31,75 REGRINDING LENGTH

PUN	СН	STAT. B
1	Regrinding length	10 mm
2	Complete length	100,5 mm
(3)	Minimal length	90,5 mm

DIE		STAT. B
1	Regrinding length	2,5 mm
2	Complete height	30,15 mm
3	Minimal height	27,65 mm





### NOTES

	_	_	_					_	_						_	_	 -	_			_	_	
	-			-				-	_	_					-	_	 +	_	_	-	-	_	
	_	_	_					_	_						_	_	-	_		_		_	
	 _	_	_						_						_	_	 -	_		_		_	
	_	_	_	_													 _	_			_	_	
	_	_	_	_				_	_						_		 _			_	_	_	
	_	_	_	_													 _						
	 		_												_		 _						
	_	_		_													 _			_			
	_	_		_													 _						
			_														 _						
																	_						
																	+						
				-			-									_	-			-	-		
				-				-								_	-			-	-		
			_						_						_	_	-	_		_		_	
	 														_	_	 -						
			-		-		-													-			
			_		-				_	_					-		 -	_		_		_	
		_	-	_	-		-									_	_			_			
		_	_	_	-												_						
	_		_						_	_					_	_	 _			_	_	_	
		_	_		-				_								_						
	_		_	_					_						_	_	 _			_	_		
			_		_												 _						
			_	_													 _			_	_		
					_																		

7

## SALVAGNINI | THICK TURRET | TRUMPF



Am Steinkreuz 2 95473 Creußen | Germany **WEB:** www.pass-ag.com **MAIL:** info@pass-ag.com **FON:** +49 (0) 92 70 / 9 85 - 0 **FAX:** +49 (0) 92 70 / 9 85 - 99